

Technical data, locations and marking on the equiment

1 - Frontal attachment element, 2 - Hip attachment element, 3 - Sternal attachment element, 4 - Dorsal attachment element, 5 - Loops to fasten chest ascender, 6 - Buckle for adjusting waist belt strap, 7 - Buckle for adjusting leg loop strap, 8 - Buckle for adjusting shoulder strap, 9 - Buckle for adjusting dorsal element, 10 - Additional loop with a bearing capacity of 5 kg, 11 - Lanyard parking attachment element, 12 - Visual indicator,

13 - Shoulder strap, 14 - Waist belt strap, 15 - Lea loop strap, 16 - Connecting strap, 17 - Front waist belt part, 18 - Elastic keeper for strap,

19 - Identification and methodical label, 20 - Gear loop, 21 - Buckle for attachment dorsal shoulder and seat harness, 22 - Waist belt padding, 23 - Lea loop padding, 24 - Back pad plastic, 25 - ANSI label

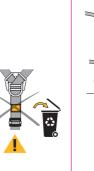
VISUAL INDICATOR Check before each use.

LANYARD PARKING

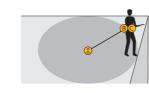
ATTACHMENT ELEMENT

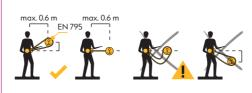
lanyard parking

attachment element

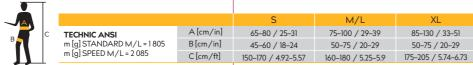


EN 358, EN 813





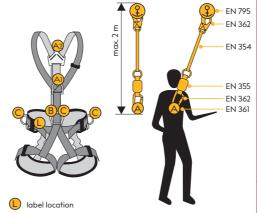




This harness meets the life safety harness requirements of NFPA 1983, standard on life safety rope and equipment for emergency services, 2017 edition; class III.

Composition of basic materials:

Straps: polyamid, polyester. Metal components: steel



the maximum rated load | max. jmenovité zatížení: MRL = 150 kg

			NFPA class III life safety harness		EN standard	
0	Head up	16 kN	Fall arrest attachment element	15 kN	EN 361:2002	
٧	Head dowr	10 kN		10 kN	EN 361:2002	
6	Head up	16 kN	Fall arrest attachment element	15 kN	EN 361:2002	
	Head down	10 kN		10 kN	EN 361:2002	
(B Head up	16 kN	rappel/positioning attachment element	15 kN	EN 813:2008	
(Head up	13 kN	positioning only attachment	15 kN	EN 358:2018	

Regulation (EU) 2016/425 Nařízení evropského parlamentu a rady (EU) 2016/425

Conformity assessment | Posouzení shody: VVUÚ, a.s., Pikartská 1337/7, 716 07 Ostrava Radvanice, Czech Republic, NB 1019 Radvanice, Czech Republic, NB 1017 Conformity to type 1 Shoda s typem: VVUÚ, a.s. Pikartská 1337/7,716 07 Ostrava-Radvanice, Czech Republic, NB 1019 EU declaration of conformity available on: EU prohlášení o shodě naleznete na:

C€ 1019 EN 358:2018

EN 361:2002 EN 813:2008

NFPA 1983-2017 Edition

www.singingrock.com ANSI Z359.11-2021

Tested by: | Testováno: SATRA Technology Centre, Wyndham Way, Telford Way, Kettering, Northamptonshire, NNI6 8SD, United Kingdom

SINGING ROCK TRACEABILITY LABEL | ETIKETA SLEDOVATELNOSTI



SINGING ROCK EN XXX

MRL = 150 kg€ 1019 🕮

- 1 EN unique No. | CZ jedinečné číslo | DE Eindeutige nummer | FR Numéro unique
- 2 batch No. I výrobní číslo I Chargennummer I Numero de lot de fabrication I No. de serie 3 month/year of manufacture | měsíc/rok výroby | produkzion monat/jahr | mois/année de
- fabrication | mes/ano de producción 4 model | model | Model | le modéle | modelo
- 5 size | velikost | Größe | taille | talla
- 6 producer Výrobce | Hersteller | Le fabricant | fabricante
- 7 maximum rated load | max. imenovité zatížení | maximale Nennlast charge | nominale maximale carga I maxima admisible
- 8 european standard | evropská norma | Europische Norm | La norme europenne | Normativa europea
- 9 conformity marking / no. of notified body shell carrying out conformity with type I značka shody / číslo oznámeného subjektu, který provádí shodu s typem I die Konformität Markierung / nummer die notifizierte Stelle durchführen die entsprechenden Konformität mit type I la marque de confirmit / numero d'organisme notifie effectuer la conformité avec type I marca de conformidad / numero del organismo notificado efectuará la conformidad con typo



singingrock.page

EN Reading and understanding instruction for use are required to use this product.

CZ Bez důkladného pročtení a pochopení návodu k použití nepoužívejte tento výrobek. DE Das Lesen und Verstehen der Bedienungsanweisung

ist Voraussetzung für die Nutzung des Produkts.

FR Sans avoir lu attentivement ce mode d'emploi, n'utilisez pas ce produit. ES Es necesario leer y comprender las instrucciones de uso de este producto.

EN 3 years guarantee. CZ 3 roky záruka.

DE 3 Jahre Garantie. FR La garantie de 3 ans. ES 3 años de agrantia.

SINGING ROCK s.r.o.

Poniklá 317 • 514 01 Poniklá • Czech Republic Tel. +420 481 585 007 • email: info@singingrock.cz

www.singingrock.com



singingrock_official

TECHNIC ANSI

singing rock®

STANDARD | SPEED









Use for fall arrest purposes. Component part of a fall-arrest system. Použití pro zachycení pádu. Součást systému zachycení pádu.

Verwendung als auffanggurt. Teil eines Auffangsystems.

Utilisation en harnais antichute, composante d'un systeme d'arrêt des chutes. Utilizzo come imbracatura anticaduta. Componente di un sistema d' aresto anticaduta.

Utilización como arnés anticaída. Componente de un sistema anticaídas. Uzycie dla zatrzymywania upadku. Czes'c' spósobu chwytania upadku.



Use as sit harness. Sit harness alone is not suitable for fall arrest purposes. During the use take appropriate working procedures to eliminate the cause and effects of suspension trauma.

Použití jako sedací pracovní úvaz. Sedací úvaz samotný není určen pro zachycení pádu. Při použití je třeba zohlednit účinky tráumatu ze zavěšení a eliminovať je vhodnými pracovními postupy.

Verwendung als Sitzgurt. Sitzgurt allein ist nicht geeignet zu verwenden als auffangerat. Führen Sie während der Anwendung geeignete Arbeitsverfahren durch, um die Ursachen und Auswirkungen des Traumas der Aufhängung zu

Utilisation en harnais cuissard professionnel. Harnais cuissard professionnel ne doit pas etre utiliser comme antichute. Pendant l'utilisation, prendre les procédures de travail appropriées pour éliminer la cause et les effets de la

Utilizzo come imbracatura bassa professionale, Imbracatura bassa professionale non deve essere utilizzato come anticaduta. Durante l'uso. adottare le procedure operative appropriate per eliminare la causa e gli effetti

Utilisación como arnés profesional de cintura. Arnés profesional de cintura no debe se utilizado como un auipo anticaída. Durante el uso tome los procedimientos de trabajo adecuados para eliminar la causa y los efectos de la

Uzycie oraz uprzaz biodrowa robocza. Uprzaz biodrowa nie jest przystosowana do wykonywania celowych upadków. Podczas użytkowania naléży zastosować odpowiednie procedury robocze w celu wyeliminowania przyczyny i skutków zawieszenia.



Use as work positioning harness. WARNING! Component part of a work positioning system - do not use as fall arrester if there is a foreseeable risk of the user becoming suspended or being exposed to unintended tension by the

Použití jako polohovací pás. VAROVÁNÍ! Kotvicí prvky na polohovacím pásu nepoužívat pro zachycení pádu, ani v případě předvídatelného rizika zavěšení uživatele nebo jeho vystavení nezamýšlenému zatížení pásem!

Verwendung als Ruckhalteaurt, WARNUNG! Teil eines Ruckhalteaurt - nicht als auffanggerat verwenden, selbst wenn ein vorhersehbares Risiko besteht, dass der Benutzer aufgehängt wird oder unbeabsichtigter Spannung durch den Hüftgurt ausgesetzt wird.

Utilisation en ceinture de maintien. ATTENTION! Élément d'un système de positionnement au travail - ne pas utiliser comme antichute, même s'il existe un risque prévisible que l'utilisateur reste suspendu ou exposé à une tension involontaire de la ceinture ventrale.

Utilizzo come cintura di posizionamento. ATTENZIONE! Componente di un sistema di posizionamento da lavoro – da non utilizzare come anticaduta, anche se esiste il rischio prevedibile che l'utente venga sospeso o venga esposto a tensioni indesiderate dalla cintura in vita.

Utilisación como cintura de sujeción. ¡ADVERTENCIA! Componente que forma parte de un sistema de posicionamiento en el lugar de trabajo – no usar como anticaídas, incluso si existe riesgo de que el usuario quede suspendido o expuesto a una tensión no intencionada del cinturón.

Stosować jako pas pozycjonujacy. UWAGA! Punkty zaczepienia w pasie pozycjonujacym – nie stosować do ochrony przed úpadkiem z wysokości, ani w przypadku przewidywanego ryzyka zawieszenia użytkownika lub nieumyślnego obciażenia pasa.

! WARNING!

The technical information accompanying this product must be used and understood before use. Failure to follow these warnings increases the risk of injury or death. Use and inspect the harness following the manufacturer's instructions. This product must be inspected prior to each use. Do not use the product subjected to impact forces. Any modifications or repair outside of our production facilities is forbidden. Do not remove this label.

NFPA 1983 - 2017 EDITION

User Information

- 1) Inspect the harness periodically according to Singing Rock inspection procedure (see included Guide).
- 2) Remove the harness from service and dispose of carefully, if the harness does not pass the inspection or if there is any doubt about it's safety or serviceability.
- 3) Do not expose the harness to flame of high temperatures and carry the harness where it will be protected as the harness could melt or burn and fail if exposed to flame or high temperature.
- 4) Any modification or repair outside of our production facilities is forbidden.
- 5) Keep the product labels and user information/instruction after they are removed/separated from the harness and retain them in the permanent harness record. Copy the product labels and user information/instruction and keep the copies with the harness.
- Refer to user information/instruction before and after each use.
- 7) You can be killed or seriously injured if you do not read, understand and follow user instruction/information.
- 8) Additional information regarding safety can be found in NFPA 1500, Standard on Fire Department Occupational Safety and Health Program and in NFPA 1983, Standard on Life Safety Rope and Equipment for Emergency Services.

GUIDE ON HOW TO INSPECT YOUR LIFE SAFETY HARNESS

Webbing is woven surface textile of a specific width with edges that do not unravel; seam is solid connection of surface textiles by threads, which consists of stitches; stitch is part of a seam between two pricks that is formed by upper and lower thread; metal parts are metal buckles and other components of various shapes – especially fixing, setting and connecting devices.

How old is the harness

Find this product label or label permanently stitched on the harness.

Is your harness in a good shape?

Keep the records of any events while using the harness, If the harness sustained high factor fall put it out of the service. If the signs of wear or damage specified below are visible, do not use the harness anymore.

If the harness is more then 10 years old from the date of manufacture or 5 years old from the date of first use, do not use the any further.

Inspection of Webbing

The inspection is necessary to be done also on less accessible parts, especially on edges and spots where the webbing touches metal devices of the harness. If any yarn is completely broken (cut or worn through), discard the harness from further use. It is especially important to pay attention to both edges of the webbing where the risk of breaking is highest.

Filaments in a yarn can be damaged in such a way that the yarn as a whole is not damaged (roughness of webbing). It is not necessary to discard the harness from further use unless the yarn that protects the edge of webbing from unravelling is damaged. Local colouring (stains spots, etc.) wash in the lukewarm water. If the stains or spots do not disappear, damage was caused by unknown chemical, put the harness out of service at once. Glossy surface also suggests putting the harness out of service immediately. High temperatures are permanently damaging to synthetic fibres.

The inspection is necessary to be done also on less accessible parts of the

harness. The basic characteristic of a safety stitch is that no thread (or stitch) is broken, cut, worn through or unravelled. It is also important to check the right and wrong side

The stitching interruption should be accepted only at conditions, when the sewing threads terminations are sealed from Singing Rock production. If any thread in a seam is completely broken (cut or worn through) and the thread ends are not sealed put the harness out of the service.

If the seam is rough and one of the three yarns is observed under the magnifier completely broken, it is necessary to discard the harness from further use promptly.

Local colouring (stains, spots, etc.) wash in the lukewarm water. If the stains or spots do not disappear, damage was caused by unknown chemical, put the harness out of service at once. Glossy surface also suggests putting the harness out of service immediately. High temperatures are permanently damaging synthetic fibres.

All the seams in the harness must have the terminations sealed in such a way that a loose end of the thread is not longer than 2 mm and the visible sealed end prevents the seam from spontaneous unravelling. If the loose end of the thread is longer than 8 mm it is necessary to discard the harness from further use because it means that more than two stitches unravel. A loosened stitch is also a reason for discarding the harness from use. A loosened stitch means a loose loop of a stitch that allows inserting a rounded wire with a diameter of 2 mm into it.

Inspeciton of metal parts

The basic characteristic of safety metal devices is no deformation, and smooth surface without any cracks. If a permanent deformation is visible or the reduction of the original size of the metal device is more than 5 %, do not use the harness anymore. Corrosion and oxidation of metal devices that do not disappear after washing the harness in lukewarm soap water can be described as chemical damage, discard the harness from further use at once. Reduction of function is important to be checked especially if two devices fit into each other. The function of metal devices is reduced if it can be opened. unintentionally or if it does not fit the original requirements. In this case put the harness out of the service.

ANNEX A - ANSI

ANSI/ASSE Z359 Requirements for Proper Use and Maintenance of Full Body Harnesses (note: these are general requirements and information provided by ANSI/ASSE Z359, the manufacturer of this equipment may impose more stringent restrictions on the use of the products they manufacture, see the manufacturer's instructions.)

1. it is essential that the users of this type of equipment receive proper training and instruction, including detailed procedures for the safe use of such equipment in their work application. ANSI/ASSE Z359.2, Minimum Requirements for a Comprehensive Managed Fall Protection Program. establishes guidelines and requirements for an employer's managed fall protection program, including policies, duties and training; fall protection procedures; eliminating and controlling fall hazards; rescue procedures; incident investigations; and evaluating program effectiveness.

2. Correct fit of a Full Body Harness is essential to proper performance. Users must be trained to select the size and maintain the fit of their Full Body Harness.

3. Users must follow manufacturer's instructions for proper fit and sizing. paying particular attention to ensure that buckles are connected and aligned correctly, leg straps and shoulder straps are kept snug at all times, chest straps are located in the middle chest area and leg straps are positioned and snug to avoid contact with the genitalia should a fall occur.

- 4. Full Body Harnesses which meet ANSI/ASSE Z359.11 are intended to be used with other components of a Personal fall Arrest system that limit maximum arrest forces to 1800 pounds (8 kN) or less.
- 5. Suspension intolerance, also called suspension trauma or orthostatic intolerance is a serious condition that can be controlled with good harness design, prompt rescue and post fall suspension relief devices. A conscious user may deploy a suspension relief device allowing the user to remove tension from around the legs, freeing blood flow, which can delay the onset of suspension intolerance. An attachment element extender is not intended

to be attached directly to an anchorage or anchorage connector for fall arrest. An energy absorber must be used to limit maximum arrest forces to 1800 pounds (8 kN), the length of the attachment element extender may affect free fall distances and free fall clearance calculations.

6. Full Body Harness (FBH) Stretch, the amount the FBH component of a personal fall arrest system will stretch and deform during a fall, can contribute to the overall elongation of the system in stopping a fall, it is important to include the increase in fall distance created by FBH Stretch, as well as the FBH connector length, the settling of the user's body in the FBH and all other contributing factors when calculating total clearance required for a particular fall arrest system.

7. When not in use, unused lanvard leas that are still attached to a Full Body Harness D-ring should not be attached to a work positioning element or any other structural element on the Full Body Harness unless deemed acceptable by the competent person and manufacturer of the lanyard, this is especially important when using some types of "y" style lanyards, as some load may be transmitted to the user through the unused lanyard leg if it is not able to release from the harness, the lanyard parking attachment is generally located in the sternal area to help reduce tripping and entanglement hazards.

8. Loose ends of straps can get caught in machinery or cause accidental disengagement of an adjuster. All Full Body Harnesses shall include keepers or other components which serve to control the loose ends of straps.

9. Due to the nature of soft loop connections, it is recommended that soft loop attachments only be used to connect with other soft loops or carabiners. Snaphooks should not be used unless approved for the application by the manufacturer.

Sections 10–16 provide additional information concerning the location and use of various attachments that may be provided on this FBH.

10. Dorsal - the dorsal attachment element shall be used as the primary fall arrest attachment unless the application allows the use of an alternate attachment, the dorsal attachment may also be used for travel restraint or rescue. When supported by the dorsal attachment during a fall, the design of the Full Body Harness shall direct load through the shoulder straps supporting the user, and around the thighs. Supporting the user, post fall, by the dorsal attachment will result in an upright body position with a slight lean to the front with some slight pressure to the lower chest, considerations should be made when choosing a sliding versus fixed dorsal attachment element. Sliding dorsal attachments are generally easier to adjust to different user sizes, and allow a more vertical rest position post fall, but can increase FBH Stretch.

11. Sternal - the sternal attachment may be used as an alternative fall arrest attachment in applications where the dorsal attachment is determined to be inappropriate by a competent person, and where there is no chance to fall in a direction other than feet first. Accepted practical uses for a sternal attachment include, but are not limited to, ladder climbing with a guided type fall arrester, ladder climbing with an overhead self-retracting lifeline for fall arrest, work positioning and rope access. the sternal attachment may also be used for travel restraint or rescue.

When supported by the sternal attachment during a fall, the design of the Full Body Harness shall direct load through the shoulder straps supporting the user, and around the thighs. Supporting the user, post fall, by the sternal attachment will result in roughly a sitting or cradled body position with weight concentrated on the thighs, buttocks and lower back. Supporting the user during work positioning by this sternal attachment will result in an approximate upright body position.

If the sternal attachment is used for fall arrest, the competent person evaluating the application should take measures to ensure that a fall can only occur feet first. This may include limiting the allowable free fall distance, it may be possible for a sternal attachment incorporated into an adjustable style chest strap to cause the chest strap to slide up and possibly choke the user during a fall, extraction, suspension, etc. The competent person should consider Full Body Harness models with a fixed sternal attachment for these applications.

12. Frontal - the frontal attachment serves as a ladder climbing connection for auided type fall arresters where there is no chance to fall in a direction other than feet first, or may be used for work positioning. Supporting the user, post fall or during work positioning, by the frontal attachment will result in a sitting body position, with the upper torso upright, with weight concentrated on the thighs and buttocks. When supported by the frontal attachment the design of the Full Body Harness shall direct load directly around the thighs and under the buttocks by means of the sub-pelvic strap.

If the frontal attachment is used for fall arrest, the competent person evaluating the application should take measures to ensure that a fall can only occur feet first. This may include limiting the allowable free fall distance.

13. Shoulder - the shoulder attachment elements shall be used as a pair, and are an acceptable attachment for rescue and entry/retrieval, the shoulder attachment elements shall not be used for fall arrest, it is recommended that the shoulder attachment elements be used in conjunction with a voke which incorporates a spreader element to keep the Full Body Harness shoulder

14. Waist, Rear - the waist, rear attachment shall be used solely for travel restraint the waist rear attachment element shall not be used for fall arrest Under no circumstances is it acceptable to use the waist, rear attachment for purposes other than travel restraint. the waist, rear attachment shall only be subjected to minimal loading through the waist of the user, and shall never be used to support the full weight of the user.

15. Hip - the hip attachment elements shall be used as a pair, and shall be used solely for work positioning, the hip attachment elements shall not be used for fall arrest. Hip attachments are often used for work positioning by arborists, utility workers climbing poles and construction workers tying rebar and climbing on form walls. Users are cautioned against using the hip attachment elements (or any other rigid point on the Full Body Harness) to store the unused end of a fall arrest lanyard, as this may cause a tripping hazard, or, in the case multiple leg lanyards, could cause adverse loading to the Full Body Harness and the wearer through the unused portion of the

16. Suspension seat - the suspension seat attachment elements shall be used as a pair, and shall be used solely for work positioning, the suspension seat attachment elements shall not be used for fall arrest Suspension seat attachments are often used for prolonged work activities where the user is suspended, allowing the user to sit on the suspension seat formed between the two attachment elements. An example of this use would be window washers on large buildings.

USER INSPECTION, MAINTENANCE AND STORAGE OF EQUIPMENT

Users of personal fall arrest systems shall, at a minimum, comply with all manufacturer instructions regarding the inspection, maintenance and storage of the equipment, the user's organization shall retain the manufacturer's instructions and make them readily available to all users. See ANSI/ASSE Z359.2. Minimum Requirements for a Comprehensive Managed Fall Protection Program, regarding user inspection, maintenance and storage of equipment. 1. In addition to the inspection requirements set forth in the manufacturer's instructions, the equipment shall be inspected by the user before each use and, additionally, by a competent person, other than the user, at interval of no more than one year for:

- · Absence or illegibility of markings.
- Absence of any elements affecting the equipment form, fit or function.
- · Evidence of defects in, or damage to, hardware elements including cracks, sharp edges, deformation, corrosion, chemical attack, excessive heating. alteration and excessive wear.
- Evidence of defects in or damage to strap or ropes including fraving. unsplicing, unlaying, kinking, knotting, roping, broken or pulled stitches, excessive elongation, chemical attack, excessive soiling, abrasion, alteration, needed or excessive lubrication, excessive aging and excessive wear.

2. Inspection criteria for the equipment shall be set by the user's organization. Such criteria for the equipment shall equal or exceed the criteria established by this standard or the manufacturer's instructions, whichever is greater.

3. When inspection reveals defects in, damage to, or inadequate maintenance of equipment, the equipment shall be permanently removed from service or undergo adequate corrective maintenance, by the original equipment manufacturer or their designate, before return to service.

MAINTENANCE AND STORAGE

- 1. Maintenance and storage of equipment shall be conducted by the user's organization in accordance with the manufacturer's instructions. Unique issues, which may arise due to conditions of use, shall be addressed with the
- 2. Equipment which is in need of, or scheduled for, maintenance shall be tagged as unusable and removed from service.

3. Equipment shall be stored in a manner as to preclude damage from environmental factors such as temperature, light UV excessive moisture, oil. chemicals and their vapors or other degrading elements.

ADDITIONAL ANSI INFORMATION

This product makes part of fall arrest system. It is designed to be used for with a dynamic mountaineering rope or low-stretch rope. If the fall arrest system consists of static equipment alone (low-stretch rope, tape slings...) and if there is risk of a fall, it is essential to introduce a shock absorber (EN 355, ANSI Z359.13, CSA Z259.11) into the safety chain to lower the potential

Do not use when the visual indicator is deployed or visible. Be viailant when working near sources of electricity, moving machinery or abrasive or sharp

A product must be retired when:

- It is over 15 years old or after 10 years since the date of first use
- It has been subjected to a major fall (or load).
- It fails to pass inspection. You have any doubt as to its reliability.
- You do not know its full usage history.
- · When it becomes obsolete due to changes in legislation, standards, technique or incompatibility with other equipment.

Destroy these products to prevent further use.

In a fall, the fall arrest attachment point elongates (max, 45 cm), This elongation must be taken into account for the clearance calculation. For the clearance calculation, take into account the length of any connectors that will have an effect on the fall distance.

Please check instructions for interfere with the safe function.

TECHNIC ANSI PICTOGRAMS







Dorsal Attachment



Frontal Attachment

